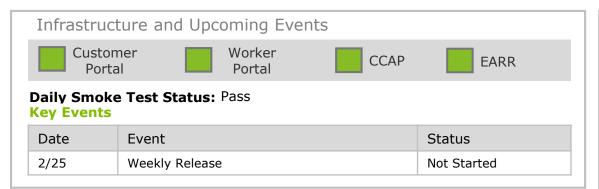
Production Daily Health Report

Wednesday February 22nd, 2017 (10:00 AM EDT)



- Notices QC QC QC Notice Status Transferred Held Passed Pending DHS1605 -Benefit Decision Passed Pending 0 1334 0 Notice DHS3503-Additional Pending Passed 0 452 0 Documentation Required *Reviewing notices before releasing

Batches -

Executed	Failed		Passed	Held / Not Scheduled*
179	1		178	140
	-			
Batch Name	Status	Impact		
Benefit Issuance	N/A			
Mass Update	N/A			
Self Service Portal	Passed			
Reports	Passed			
Support Functions	Passed			
Notices	Passed			
EDM	Passed			

Interfaces

Critical Trading Partner	Transfer Status	QC Status	Impact
MMIS	Passed	Passed	
FIS (EBT)	Passed	Passed	
Child Support	Passed	Passed	
SSA	Partial - Passed	Passed	SVES Merge Batch failed and was manually completed. Logged JIRA RIB-14961 to track.
Bank of America	N/A	N/A	
Santander	N/A	N/A	
Welligent	N/A	N/A	
Carriers & NFP	Passed	Passed	
DCYF	Passed	Passed	

^{*}This includes jobs that are monthly that have not hit their execution date as well as jobs that have known issues.

RIBridges Top Issues Impacting Cases

Wednesday February 22nd, 2017 (10:00 AM EDT)

Current Week		Previous Week
0	P1 Incidents	0
1	P2 incidents	0
980	P3 incidents	960
61	P4 incidents	59

P1 and P2 Issue Summary

#	Priority	Issue	Root cause	Resolution
1	P2	SUA no longer being included in the calculation of SNAP benefits for certain cases (RIB-14886)	For a number of customers converted from InRhodes and approaching their annual renewal for LIHEAP (as well as for new SNAP cases that were not picked up in the mass update batch), RIBridges is not including Standard Utility Allowance as part of net income during the SNAP benefit calculation. For customers who have not yet reached their annual LIHEAP renewal, no impact to their benefits is expected.	A software and data fix will be made in the 2/25 weekly release to correct impacted cases, as well as the issue going forward.

System Application Statistics

Below provides the applications that have been submitted into the system from September 12th to February 21st

Start of the Day

1,155
Scanned/Indexed

22,853

Processed*

51,543

Completed**

75,551

Total***



127

Scanned/Indexed

43

Processed

482

Completed

652

Total

End of the Day

1,282

Scanned/Indexed

22,896

Processed

52,025

Completed

76,203

Total

3

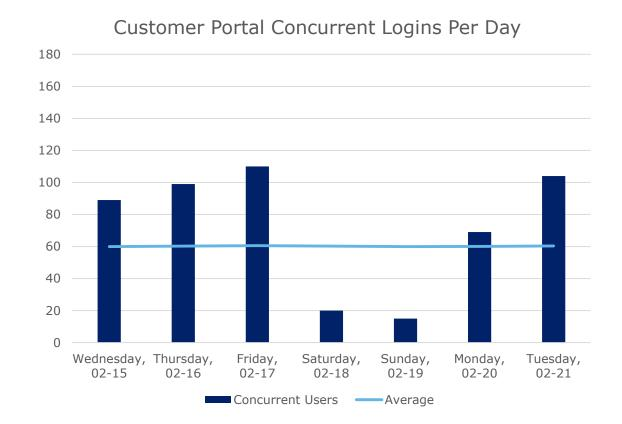
^{*} Processed applications have gone through the application registration process, but eligibility has not been run.

^{**} Completed applications have been processed and have had eligibility run.

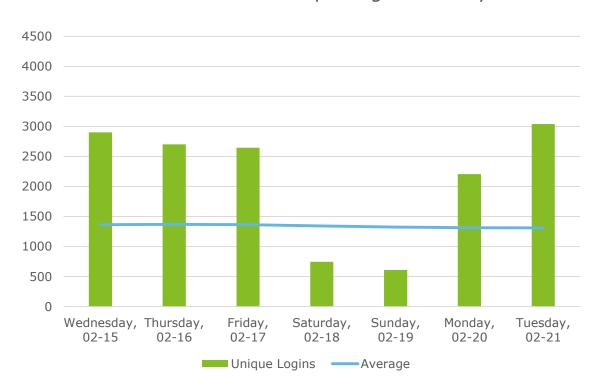
^{***} Total is the total number of applications present in the system

RIBridges Technical Metrics – Customer Portal

Wednesday February 22nd, 2017 (10:00 AM EDT)



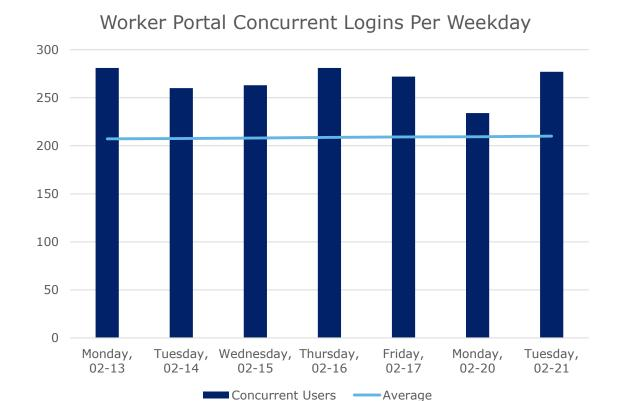
Customer Portal Unique Logins Per Day



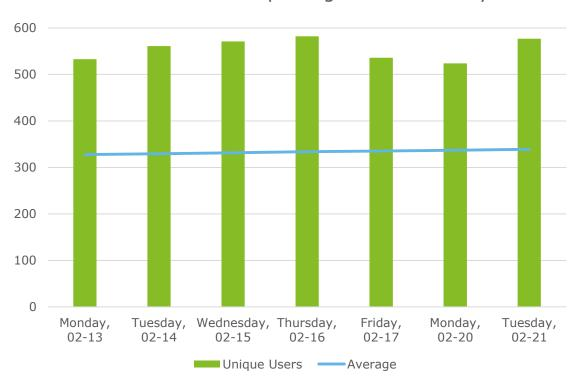
^{*}Concurrent is over five minutes

RIBridges Technical Metrics – Worker Portal

Wednesday February 22nd, 2017 (10:00 AM EDT)



Worker Portal Unique Logins Per Weekday



^{*} Concurrent is over five minutes

^{**} Exact number of concurrent logins with no exclusions

^{*} Excludes Deloitte and contractor logins prior to 11/30.

^{**} Deloitte and contractor logins included 11/30 and on

RIBridges Technical Metrics – P2 Incident Report

Wednesday February 22nd, 2017 (10:00 AM EDT)

P2 Cumulative Incidents Open by Day



RIBridges Technical Metrics – Agency Priority 3 Incidents (P3 Blockers)

Wednesday February 22nd, 2017 (10:00 AM EDT)

Total Priority 3 Blocker* Incidents Open by Day

